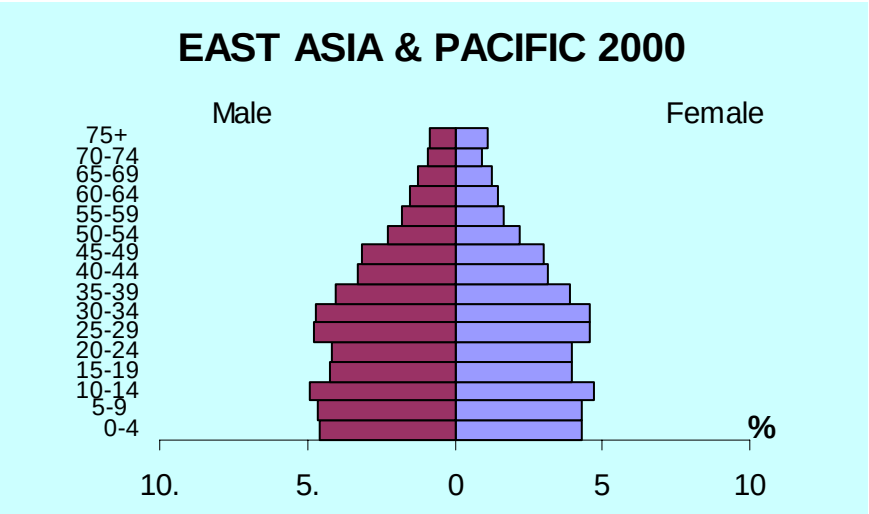
EAST ASIA & PACIFIC 2000
Male
Female
75+
70-74
65-69
60-64
55-59
50-54
45-49
40-44
35-39
30-34
25-29
20-24
15-19
10-14
5-9
0-4
%
10.
5.
0
5
10

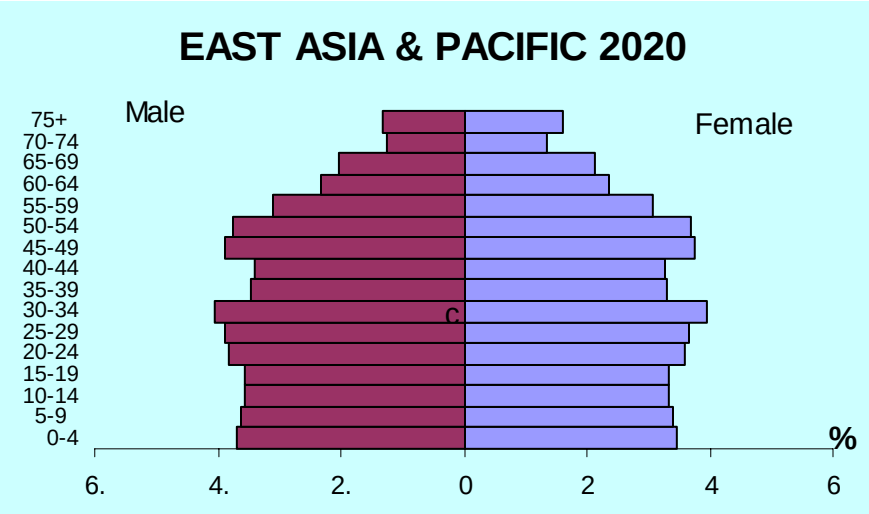
EAST ASIA & PACIFIC 2020
Male
Female
75+
70-74
65-69
60-64
55-59
50-54
45-49
40-44
35-39
30-34
25-29
20-24
15-19
10-14
5-9
0-4
%
6.
4.
2.
0
2
4
6

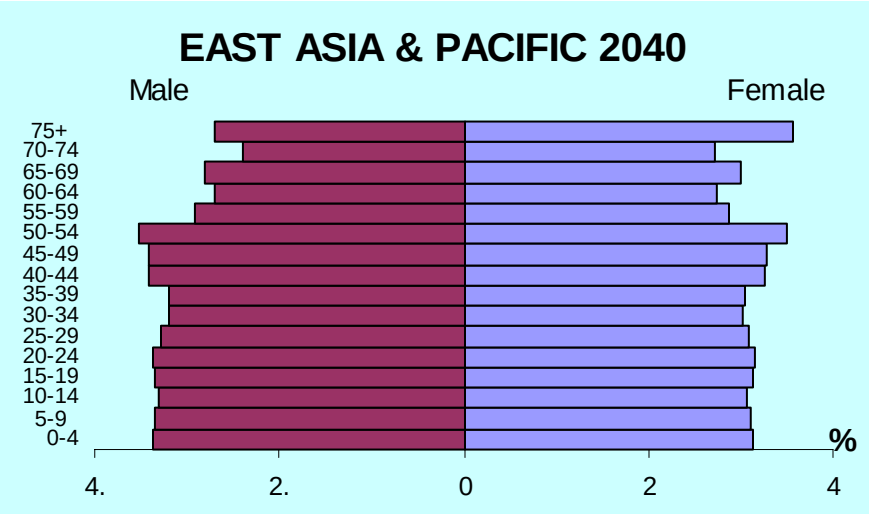
EAST ASIA & PACIFIC 2040
Male
Female
75+
70-74
65-69
60-64
55-59
50-54
45-49
40-44
35-39
30-34
25-29
20-24
15-19
10-14
5-9
0-4
%
4.
2.
0
2
4